

I AM SO CONFUSED:

THE CONCEPT OF POST TRAUMATIC CONFUSIONAL STATE IN DISORDERS OF CONSCIOUSNESS AFTER TRAUMATIC BRAIN INJURY

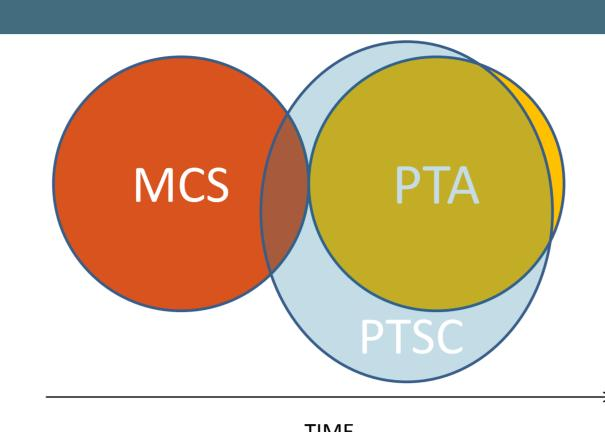
Sekerak, R

ABI Rehabilitation New Zealand, Ltd

Common Definitions in Disorders of Consciousness in Brain Injury

Minimally Conscious State (MCS): condition of severely altered consciousness in which minimal but definite behavioural evidence of self or environmental awareness is demonstrated. 4 Criteria for emergence from MCS:

- 1. Functional interactive communication.
- 2. Functional use of 2 different objects.⁴



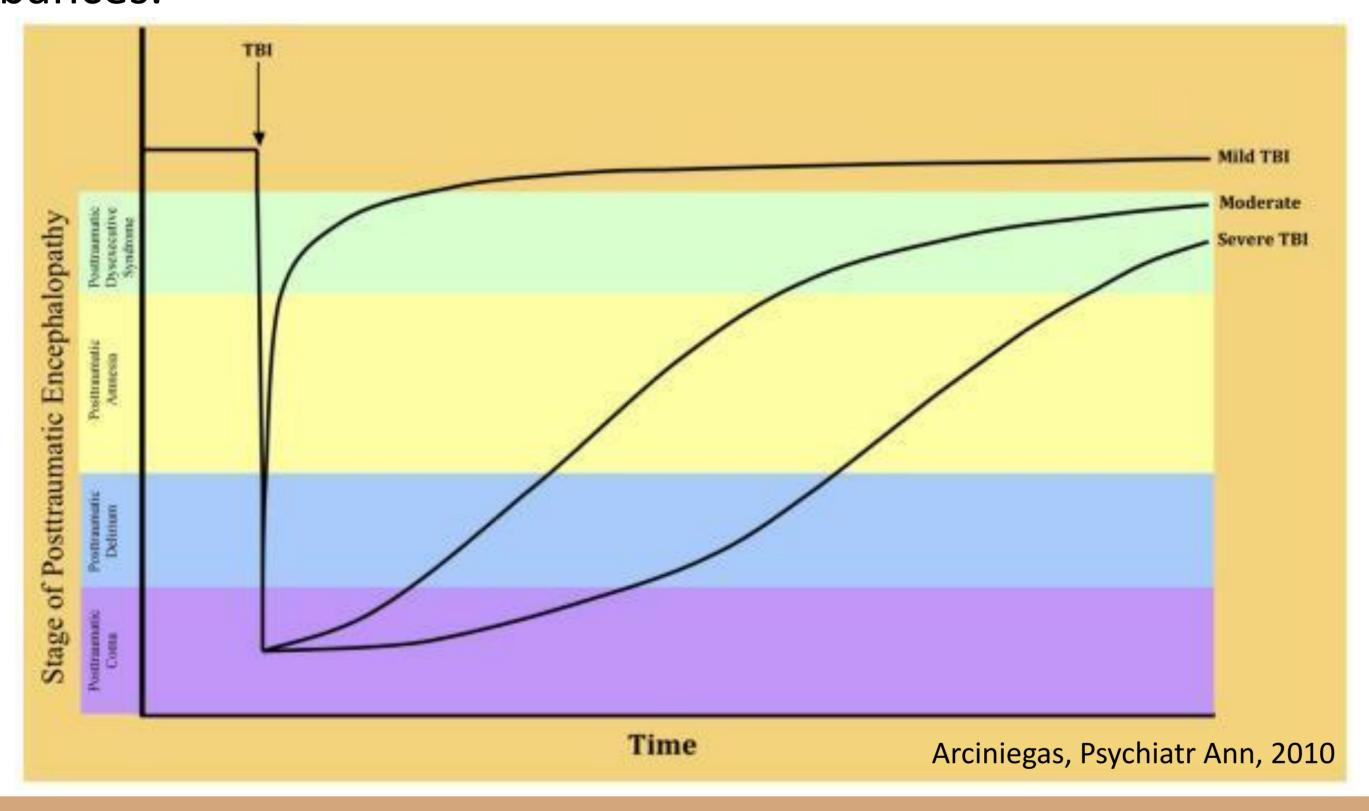
Post Traumatic Amnesia (PTA): represents a stage of recovery during which one's orientation and memory for ongoing events remains poor.⁷

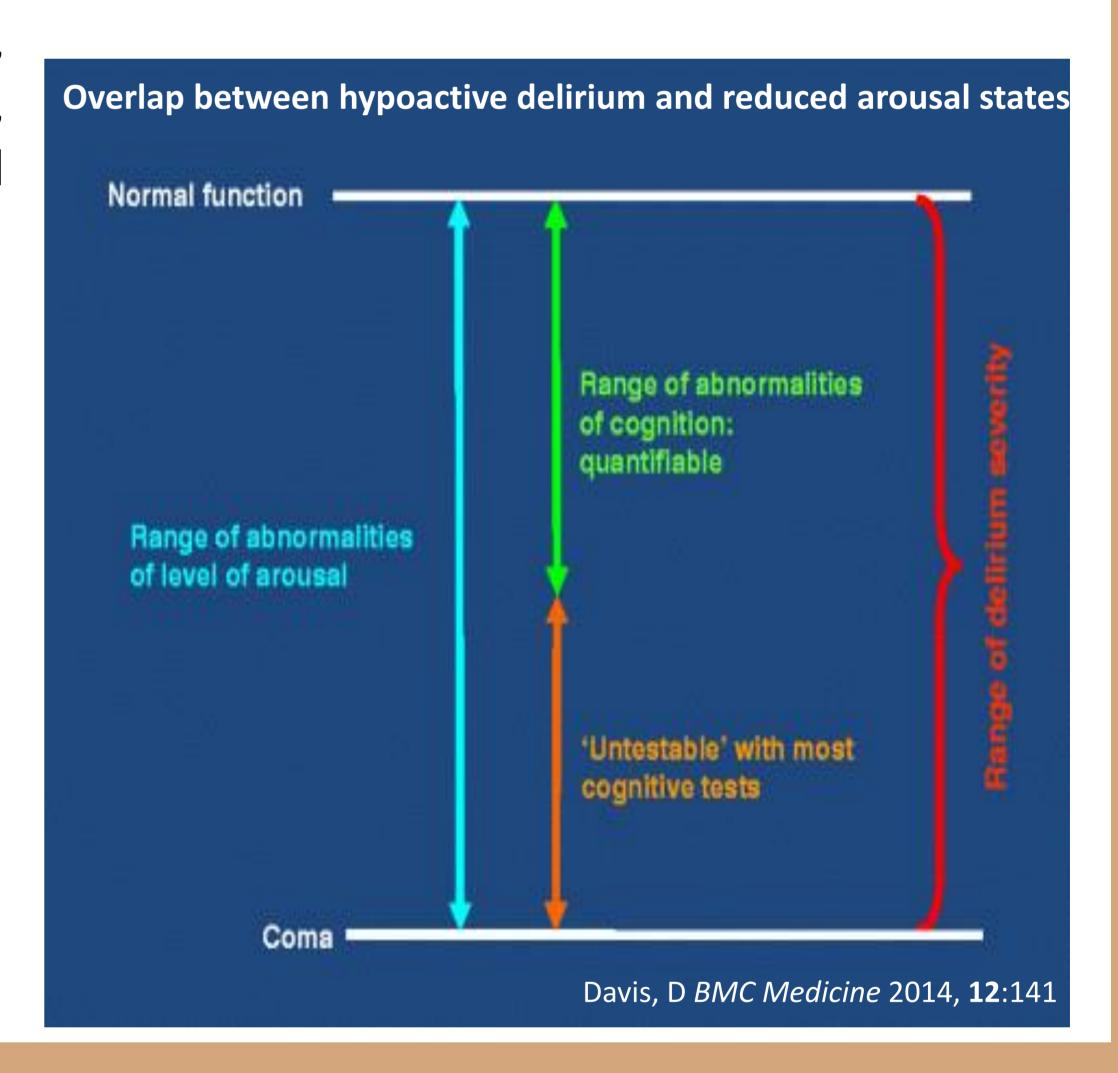
Posttraumatic Confusional State (PTCS): "A confusional state can be defined as a transient organic mental syndrome with acute onset characterized by a global impairment of cognitive functions with a concurrent disturbance of consciousness,

attentional abnormalities, reduced or increased psychomotor activity, and a disrupted sleep wake cycle." 10

Typical pattern of recovery in TBI

Once responsiveness is established, early recovery usually includes: impaired attention, disorientation, emotional lability, disinhibition -verbal, physical, sexual, including agitation and aggression. Fluctuating symptoms, disturbances, decreased daytime arousal and perceptual sleep disturbances. ²





Discussion

PTCS does not differ from delirium.

DSM-V criteria:

- Disturbance in attention (i.e., reduced ability to direct, focus, sustain, and shift attention) and awareness (reduced orientation to the environment).
- Develops over a short period of time (usually hours to a few days), acute change from baseline, fluctuate in severity.
- Additional disturbance in cognition (e.g., memory deficit, disorientation, language, visuospatial ability, or perception).
- Disturbances are not explained by a pre-existing, established or evolving neurocognitive disorder and do not occur in the context of a severely reduced level of arousal such as coma.
- Evidence that the disturbance is a direct physiological consequence of another medical condition.

PTA may be an insufficient to describe post-TBI confusion.

- PTA is a proxy term for the complex multidimensional cognitive and neurobehavioural deficits present in TBI recovery.
- Current PTA scales capture only orientation and memory; they do not distinguish pure amnestic syndromes; nor capture resolution or continuation of other symptoms.⁸

Recognition of PTSC after TBI

- PTCS may be a more meaningful and accurate term to encompass the broad range of cognitive and behavioural disturbances after TBI.
- All PTCS symptoms should be assessed and addressed.

References

- 1. Nakase-Richardson R et al, JNNP 2008;79:216-218
- 2. Sherer M et al, APMR 2005;86:896-904
- 3. Arciniegas D et al, Psychiatr Ann. 2010 November 1; 40(11): 540–552.
- 4. Giacino J et al, Neurology 2002;58:349-53
- Kennedy R et al, Psychosomatics 2003;44:283-9
- 6. Nakase-Thompson R et al, Brain Injury, Vol 18, No. 2(February 2004), 131-142 7. Nakase-Richardson et al. JNNP 2007: 78:872-876
- 8. Silver J et al, Textbook of Traumatic Brain Injury, 2nd ed, CH 9, 145-171
- 9. Marosszeky et al. The PTA Protocol. Dept. of Rehabilitation Medicine, Westmead Hospital 10. Stuss et al, J Neurosurg 90 635–643, 1999

The 5th Biennial New Zealand Rehabilitation Conference 13-17 October 2015, Wellington. Data were gathered incidental to standard service delivery through ABI Rehabilitation New Zealand, Ltd. Views and/or conclusions in this report are those of the author(s) and may not reflect

the position of funding or governmental agencies.

ABI Rehabilitation New Zealand Ltd.

09-831-0070 (Auckland) 04-237-0128 (Wellington) www.abi-rehab.co.nz enquiry@abi-rehab.co.nz

